

C-Mount Mega Pixel lens

Xenon 0.95/25

This 1" megapixel lens has an extremely high relative aperture of 0.95, making it perfectly suitable for low light applications. The lens is corrected and coated for the visible light in the range of 400 - 700 nm. Even under production and / or extreme conditions, the robust mechanical design with lockable focus and iris setting mechanism guarantees reliable continuous use in which the set optical parameters remain in place.



Xenon 0.95/25

Key Features

- Very high relative aperture of 0.95
- Complex optical design
- High optical imaging performance
- Compact full metal mount
- Vibration insensitivity for stable imaging performance
- Focus and iris setting lockable

Applications

- Machine Vision and other imaging applications
- 3D measurement
- Traffic
- Medical
- Robot vision
- Food processing

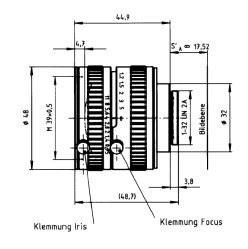
Technical Specifications

Focal length Image circle Transmission	25.6 mm 16 mm
	16 mm
Transmission	
	400 - 700 nm
Interface	C-Mount
Weight	240 gr.
Option	Optical filter

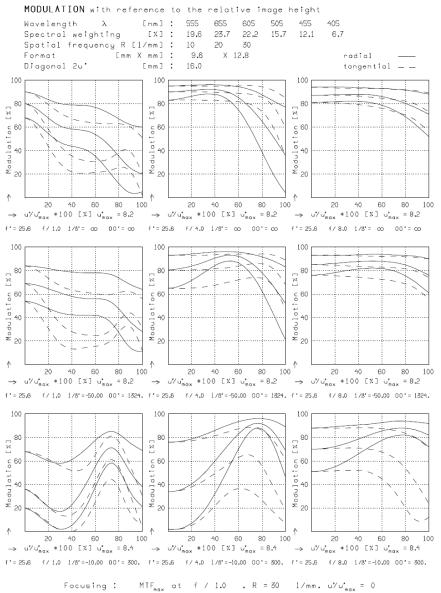
Jos. Schneider Optische Werke GmbH is certified ISO 9001. | We accept no responsibility for any errors and reserve the right of modification without further notice. Version 2.0, 20.11.2008 | © 2012 Jos. Schneider Optische Werke GmbH



Xenon 0.95/25



XENON 0.95/25MM



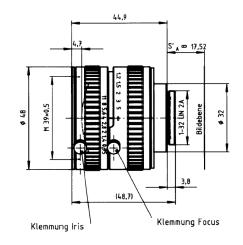
Jos. Schneider Optische Werke GmbH is certified ISO 9001. | We accept no responsibility for any errors and reserve the right of modification without further notice. Version 2.0, 20.11.2008 | © 2012 Jos. Schneider Optische Werke GmbH

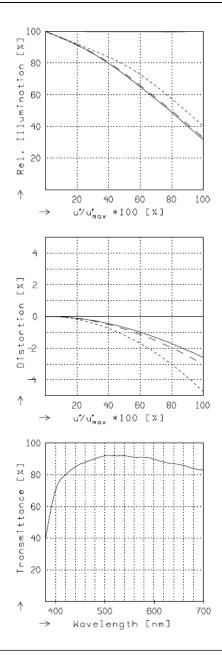
XENON 0.95/25MM f' = 25.6 mm $\beta_P = 4.086$ $s_F = 16.9 mm$ $s_{EP} = 23.1 mm$ $s_F = 16.2 mm$ $s_{AP} = -88.5 mm$ HH' = -10.5 mm $\Sigma d = 41.4 mm$

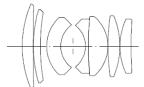
WWW.VIEWSECCTV.COM.CN



Xenon 0.95/25







XENON 0.95/25MM						
f'	=	25,6	mm	ВÞ	=	4,086
sF	=	16.9	mm	s _{EP}	=	23.1 mm
s;.	=	16.2	m m	sip	=	-88.5 mm
нн '	=	-10.5	mm	Σd	=	41.4 mm

RELATIVE ILLUMINATION

The relativ illumination is shown for the given focal distances or magnifications.

f	/ 1.0	f	/ 4.0	f / 8.0	
	B' = 0.0000)	u., = 8.0	00'=	∞
	ß⁺ = −0.0200		u _{max} = 8.0	00'=	1323,
	ß' = −0.1000		u _{max} = 8.0	00'=	300.

DISTORTION

Distortion is shown for the given focal distances or magnifications. Positive values indicate pincushion distortion and negative values barrel distortion.

 ß' =	0.0000	umax	= 8.0	00'=	∞
 ß' =	-0.0200	umax	= 8.0	00'=	1323.
 ß* =	-0.1000	u _{max}	= 8.0	00*=	300.

TRANSMITTANCE

Relative spectral transmittance is shown with reference to wavelength.

Jos. Schneider Optische Werke GmbH is certified ISO 9001. | We accept no responsibility for any errors and reserve the right of modification without further notice. Version 2.0, 20.11.2008 | © 2012 Jos. Schneider Optische Werke GmbH